

Product data sheet 119658EN-01 2022-03

ProNordic S240R

ART.NO. 172600



Air handling units with rotary heat exchanger for commercial buildings.

Nominal air volume 3 100 m³/h against 250 Pa.

Product features

- Units kept on stock at Flexit
- Flexible impossible to order wrong variant
- · Energy efficient and silent

Automatic control

Choose between ProPanel and ProTouch control panel.





ProPanel

ProTouch

Description

Flexit ProNordic S240R is air handling units for commercial buildings kept on stock at Flexit.

Supplied as a right hand variant, but can be easily rebuilt on site to the left hand variant.

The after-heating battery (electric/water) is supplied with the units and installed on site.

The unit's compact physical dimensions simplifies transport and make the products flexible and adaptable to most installations.

The flexibility gives cost savings in the event of changes in projects and makes it impossible to order wrong variant.

The units can also be ordered pre-configured as desired, but with a certain delivery time.

Easy control with Siemens Climatix by control panel ProPanel or ProTouch.

Art.no.	GTIN	Model
172600	7023671726003	ProNordic S240R

Technical data S 2 4 0 R

	η	SFP	Duct resistance	Airflow		
CAPACITY	> 83 %	< 2.0	250 Pa	3 100 m ³ /h		
	> 85 %	< 1.5	250 Pa	2 500 m³/h		

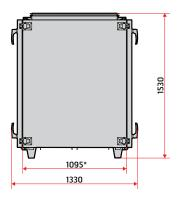
		S240R with electric battery	S240R with water battery
POWER	Rated voltage (AC 50 Hz)	400 V	400 V
	Frequency	50 Hz	50 Hz
	Recommended fuse size	3 x 25 A	3 x 10 A
	Rated current	19,8 A	4,2 A
	Rated power, total	12 510 W	1 710 W
	Rated power, max. electric battery	10 800 W	-
	Rated power, fans	2 x 750 W (230 V)	2 x 750 W (230 V)
	Rated power, rotor motor	40 W	40 W

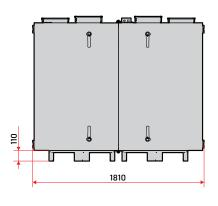
VENTILATION	Fan type	B-wheel	B-wheel		
	Fan motor control	ModBus	ModBus		
	Max. fan speed RPM	3 000	3 000		
	Automatic control, standard	CS 2500	CS 2500		
	Filter class	ePM1 55% (F7)	ePM1 55% (F7)		
	Filter type (supply air/extract air)	Compact filter	Compact filter		

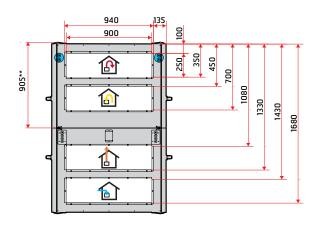
DIMENSIONS	Filter dimensions (W x H x D)	592x490x370 + 490x490x370 mm	592x490x370 + 490x490x370 mm			
	Gross unit weight	399 kg	399 kg			
	Net unit weight inward transport	217 kg	217 kg			
	Weight, fan	2 x 15 kg	2 x 15 kg			
	Weight, rotor	76 kg	76 kg			
	Weight, doors	4 x 19 kg	4 x 19 kg			
	Duct connection	900 x 250 mm	900 x 250 mm			
	Height	1 530 mm	1 530 mm			
	Width	1 810 mm	1 810 mm			
	Depth (with doors)	1 330 mm	1 330 mm			
	Depth (without doors)	1 095 mm	1 095 mm			

Dimensioned drawings

Dimensions in mm







*without door

The dimensions are the same on both end sides.



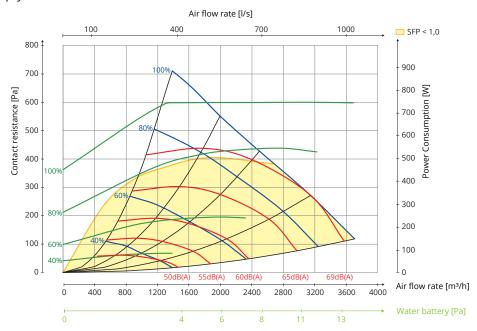




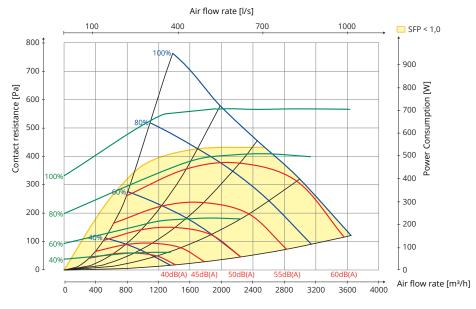


Capacity diagram

Supply air side



Extract air side



Hz	63 Lw(dB)	125 Lw(dB)	250 Lw(dB)	500 Lw(dB)	1000 Lw(dB)	2000 Lw(dB)	4000 Lw(dB)	8000 Lw(dB)	LwA (dBA)
Supply air	7	4	1	-3	-5	-10	-19	-24	
Extract air	14	12	1	-9	-18	-26	-32	-32	
Radiated sound	-29	-20	-6	-15	-20	-24	-31	-46	-12

For control and calculation of SFT_{INT} and SFP_{Limit} use FlexitSelect.

Explanation of diagram:

Sound data is specified as sound power level LwA in the capacity diagrams. (This is sound to duct.)

These values can be corrected by means of the table for the different octave bands in order to look at Lw (without adaptation to A band).

The correction table for the various octaves is stated in Lw, which means that the Lw values are after conversion of each octave for supply air and extract air.

Radiated sound from the unit must be calculated from the supply air diagram.

Unit FLEXIT STATES 172600 Air handling unit S240R Accessories, unit 112672 Control panel, ProPanel 118257 Control panel, ProTouch ProPanel ProTouch 112575 Filter set, spare part (F7) 113462 Closing air damper 900x250 mm on/off 113463 Closing air damper 900x250 mm spring 118528 Electric heating battery, complete Closing air 112881 Water heating battery, complete damper 114121 Combined heating battery 900x600 left 114074 Combined heating battery 900x600 right Water heating 117858 Combined heating battery 1200x600 left Electric heating battery battery 117857 Combined heating battery 1200x600 right 114073 Cooling battery 900x600 left 114158 Cooling battery 900x600 right 117856 Cooling battery 1200x600 left Combined heating Cooling battery 117855 Cooling battery 1200x600 right battery 116482 Shunt valve KVS 0,4 3-way commercial 116483 Shunt valve KVS 1,0 3-way commercial 116484 Shunt valve KVS 1,6 3-way commercial Motor Shunt valve shunt valve 116485 Shunt valve KVS 2,5 3-way commercial 3-way 0.4-4.0 Shunt valve KVS 4,0 3-way commercial 116486 117209 Shunt valve KVS 6,3 3-way commercial 117860 Shunt valve KVS 10 3-way commercial Motor Shunt valve KVS 0,4 2-way commercial 116487 Shunt valve shunt valve Shunt valve KVS 1,0 2-way commercial 116488 2-way 6,3-10 116489 Shunt valve KVS 1,6 2-way commercial 116490 Shunt valve KVS 2,5 2-way commercial 116491 Shunt valve KVS 4,0 2-way commercial 117208 Shunt valve KVS 6,3 2-way commercial HIIII Shunt valve KVS 10 2-way commercial 117859 Modbus SP70 BACnet IP Expansion 116492 Motor shunt valve 0-10V KVS ≤ 0.4 module Motor shunt valve on/off KVS ≤ 0,4 116493 117207 Motor shunt valve 0-10V KVS ≥ 6,3 Press button Room sensor Outdoor sensor Accessories, control system CS2500 CC 1040 CC 1041 112435 Modbus, communication module SP70 112438 BACnet IP, communication module 112439 Expansion module 14 IO Motion detector Timer Timer 09368 Room sensor CC 1040 electronic SP 450 mechanical 09369 Outdoor sensor CC 1041 Press button 09364 112442 Timer, electronic Motion detector CO₃ sensor Smoke detector 112441 Timer, mechanical SP 440 SP 445 SP 435 09390 Motion detector SP 450 09358 Motion detector SP 435 09359 CO₂ sensor SP440 Pressure 09861 Smoke detector SP445

sensor

For more information on topics including installation and wiring diagrams, see www.flexit.com

The product is listed in the database for building products that can be used in Nordic Swan Ecolabelled buildings.

112444 Pressure sensor 0-1250 Pa